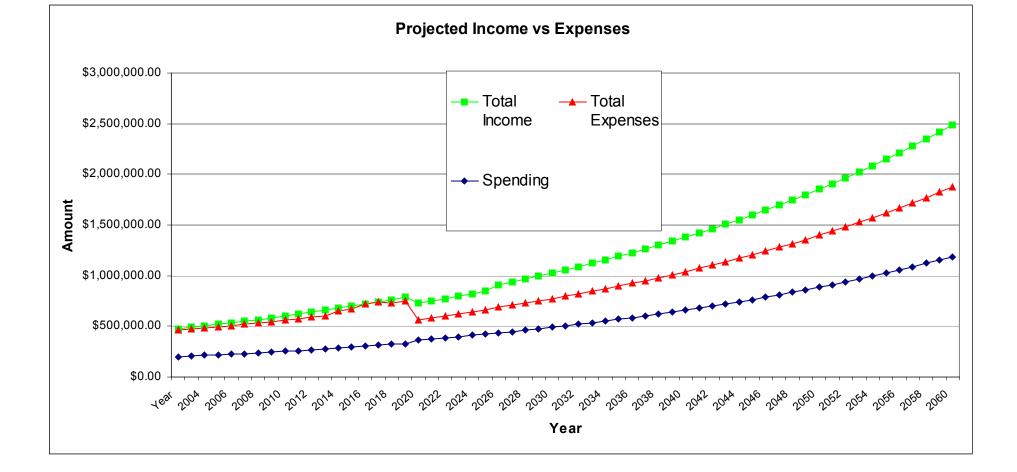
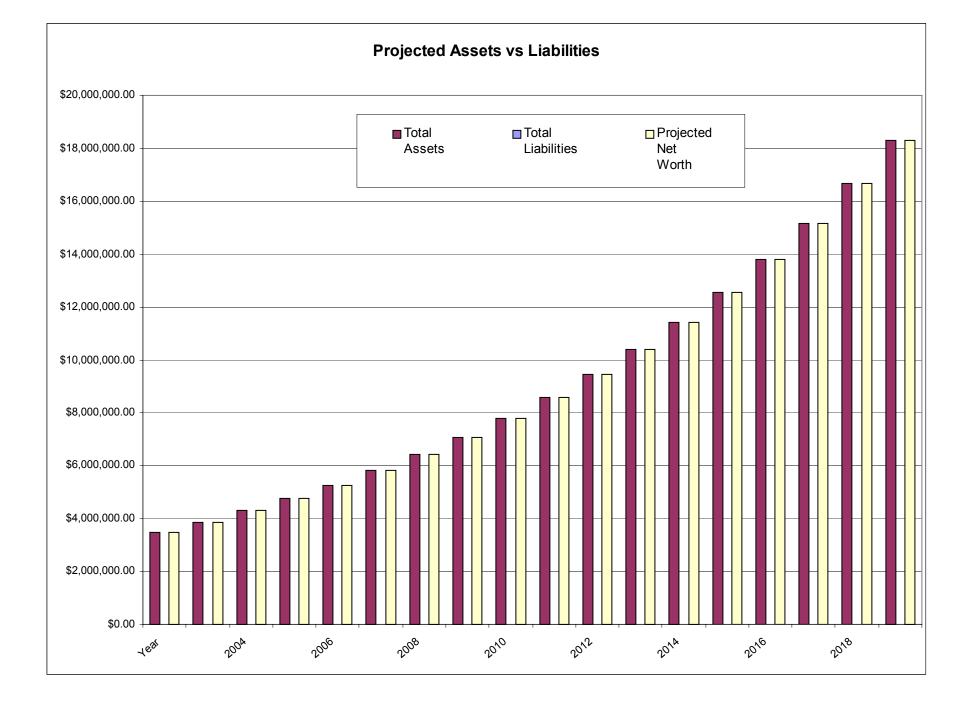
Personal Financial Statement For:	John and	Jane Jones	Revised:		January	15th, 2004
Goals:						
Short term	Budget		Long Term		Budget	
Jane would like to quit her job to spend more						
time with the kids	\$	-	Required After-Tax Income in the year 202	1	\$	340,000.00
John would like to purchase a boat (\$10,000)	\$	10,000.00	John wants to purchase a franchise in retire	ement	\$	250,000.00
House remodel (\$25,000)	\$	25,000.00	Fully fund two children's college education b	beginning in year 20	\$	28,000.00
Down payment for John's office building	\$	30,000.00	Jane's mother has health problemsmay ne	eed financial assista	\$	24,000.00
(own instead of renting)			Condo at the beach for the kids/grandkids		\$	600,000.00
			Hunting Land in Wisconsin		\$	550,000.00
			Purchase an RV to travel in 2021		\$	200,000.00
Assumptions:						
Current Salary	\$	375,000.00				
Current Salary (spouse)	\$	-	Inflation (Salary/Spending)	3%		
Current Bonus	\$	100,000.00	Inflation (College)	8%		
Current Bonus (spouse)	\$	-	Investment Growth	10%		
Social Security Estimate	\$	20,000.00	Housing Appreciation	4%		
Social Security Estimate (spouse)	\$	20,000.00	Portfolio Withdrawl Rate	5%		
Current Mortgage/Taxes Payments	\$	12,000.00	Taxable Account Annual Deposits	\$48,000		
Current Spending	\$	200,000.00	401k Annual Deposits	\$30,000		
Current Taxable Account Value	\$	1,759,033.00	IRA Account Annual Deposits	\$3,000		
Current 401k Value	\$	287,000.00	Income Tax Pre- Retirement	35%		
Current 401k Value (spouse)	\$	112,000.00	Income Tax Post Retirement	25%		
Current Home Value	\$	1,325,000.00				
Current Mortgage	\$	_				

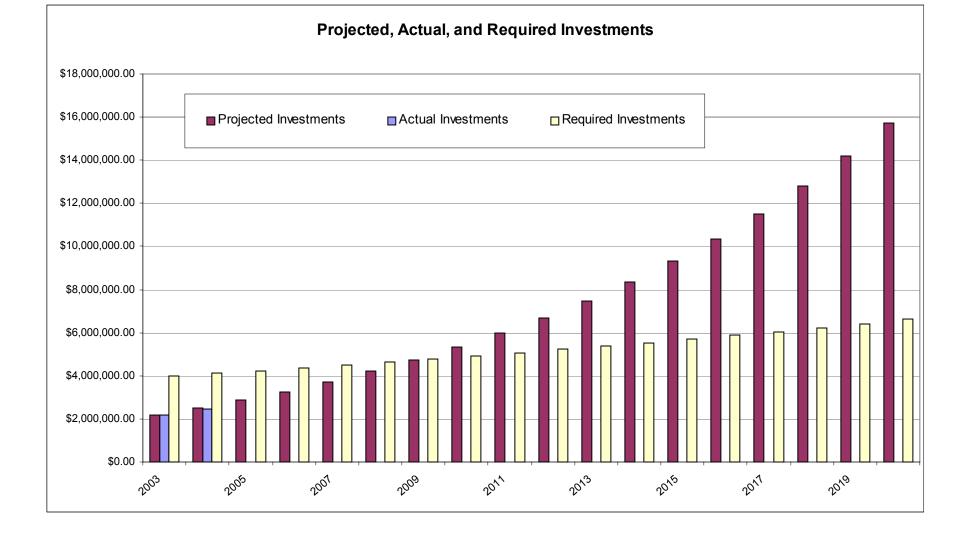
						Portfolio	Social	<u>Total</u>	Income	Mortgage/		Taxable	401k	IRA			Total	Income less
Mandain n	<u>Year</u>	<u>Age</u>	<u>Salary</u>	Salary 2	<u>Bonus</u>	Income	Security	Income	Taxes	Taxes	Spending	Deposits	Deposits	Deposits	College 1	College 2	Expenses	Expenses
Working Years	2003	42	\$375,000.00	\$0.00	\$100,000.00	\$0.00	\$0.00	\$475,000.00	\$166,250.00	\$12,000.00	\$200,000.00	\$48,000.00	\$30,000.00	\$3,000.00	\$0.00	\$0.00	\$459,250.00	\$15,750.00
	2004	43	\$386,250.00		\$103,000.00	\$0.00	\$0.00	\$489,250.00	\$171,237.50	\$12,360.00	\$206,000.00	\$48,000.00	\$30,000.00	\$3,000.00	\$0.00	\$0.00	\$470,597.50	\$18,652.50
	2005		\$397,837.50		\$106,090.00	\$0.00	\$0.00	\$503,927.50	\$176,374.63	\$12,730.80	\$212,180.00	\$48,000.00	\$30,000.00	\$3,000.00	\$0.00	\$0.00	\$482,285.43	\$21,642.08
	2006 2007		\$409,772.63 \$422,065.80		\$109,272.70 \$112,550.88	\$0.00 \$0.00	\$0.00 \$0.00	\$519,045.33 \$534,616.68	\$181,665.86 \$187,115.84	\$13,112.72 \$13,506.11	\$218,545.40 \$225,101.76		\$30,000.00 \$30,000.00	\$3,000.00 \$3,000.00	\$0.00 \$0.00	\$0.00 \$0.00	\$494,323.99 \$506,723.71	\$24,721.34 \$27,892.98
	2008		\$434,727.78		\$115,927.41	\$0.00	\$0.00	\$550,655.19	\$192,729.31	\$13,911.29	\$231,854.81		\$30,000.00	\$3,000.00	\$0.00		\$519,495.42	\$31,159.77
	2009		\$447,769.61		\$119,405.23	\$0.00	\$0.00	\$567,174.84	\$198,511.19	\$14,328.63	\$238,810.46	\$48,000.00	\$30,000.00	\$3,000.00	\$0.00	\$0.00	\$532,650.28	\$34,524.56
	2010 2011		\$461,202.70 \$475,038.78		\$122,987.39 \$126,677.01	\$0.00 \$0.00	\$0.00 \$0.00	\$584,190.09 \$601,715.79	\$204,466.53 \$210,600.53	\$14,758.49 \$15,201.24	\$245,974.77 \$253,354.02		\$30,000.00 \$30,000.00	\$3,000.00 \$3,000.00	\$0.00 \$0.00	\$0.00 \$0.00	\$546,199.79 \$560.155.78	\$37,990.30 \$41,560.01
	2011		\$489,289.94		\$120,077.01	\$0.00	\$0.00	\$619,767.26	\$216,918.54	\$15,657.28	\$260,954.64		\$30,000.00	\$3,000.00	\$0.00		\$574,530.46	\$45,236.81
	2013		\$503,968.64	\$0.00	\$134,391.64	\$0.00	\$0.00	\$638,360.28	\$223,426.10	\$16,127.00	\$268,783.28		\$30,000.00	\$3,000.00	\$0.00	\$0.00	\$589,336.37	\$49,023.91
	2014		\$519,087.70 \$524,660,22		\$138,423.39	\$0.00	\$0.00 \$0.00	\$657,511.09	\$230,128.88 \$227,022,75	\$16,610.81 \$17,100,12			\$30,000.00	\$3,000.00	\$0.00		\$604,586.46	\$52,924.63
	2015 2016		\$534,660.33 \$550,700.14		\$142,576.09 \$146,853.37	\$0.00 \$0.00	\$0.00 \$0.00	\$677,236.42 \$697,553.51	\$237,032.75 \$244,143.73	\$17,109.13 \$17,622.40	\$285,152.18 \$293,706.74		\$30,000.00 \$30,000.00	\$3,000.00 \$3,000.00		\$0.00 \$0.00	\$648,294.06 \$666,712.88	\$28,942.37 \$30,840.64
	2017		\$567,221.15		\$151,258.97	\$0.00	\$0.00	\$718,480.12	\$251,468.04	\$18,151.08	\$302,517.94		\$30,000.00	\$3,000.00	\$32,659.20		\$718,455.46	\$24.66
	2018		\$584,237.78		\$155,796.74	\$0.00	\$0.00	\$740,034.52	\$259,012.08	\$18,695.61	\$311,593.48		\$30,000.00	\$3,000.00	\$35,271.94		\$740,845.05	-\$810.52
	2019 2020		\$601,764.91 \$619,817.86		\$160,470.64 \$165,284.76	\$0.00 \$0.00	\$0.00 \$0.00	\$762,235.56 \$785,102.63	\$266,782.45 \$274,785.92	\$19,256.48 \$19,834.17	\$320,941.29 \$330,569.53		\$30,000.00 \$30,000,00	\$3,000.00 \$3,000.00	\$0.00 \$0.00		\$726,073.90 \$747,330.80	\$36,161.66 \$37,771.82
Financial	2020	33	φ στο,στ τ.00	ψ0.00	\$100,20 1 .70	ψ0.00	ψ0.00	φr00, 102.00	φ 21 1 ,100.32	φ10,00 1 .17	φυσυ,συσ.σσ	φ 1 0,000.00	<i>\$00,000.00</i>	φ0,000.00	φ0.00	φτι, 1 7 1.18	φι - ι ,000.00	ψ01,111.02
Independence	2021	60	\$0.00	\$0.00	\$0.00	\$729,807.86	\$0.00	\$729,807.86		\$20,429.20	\$364,486.61	\$0.00	\$0.00	\$0.00	\$0.00		\$567,367.77	\$162,440.08
	2022	61 62	\$0.00	\$0.00 \$0.00	\$0.00	\$751,702.09	\$0.00 \$0.00	\$751,702.09 \$774,253.15	\$187,925.52 \$102 562 20	\$21,042.07	\$375,421.21	\$0.00	\$0.00	\$0.00	\$0.00		\$584,388.81	\$167,313.28
	2023 2024	62 63	\$0.00 \$0.00	\$0.00 \$0.00	\$0.00 \$0.00	\$774,253.15 \$797,480.75	\$0.00 \$0.00	\$797,480.75	\$193,563.29 \$199,370.19	\$21,673.33 \$22,323.53	\$386,683.85 \$398,284.36	\$0.00 \$0.00	\$0.00 \$0.00	\$0.00 \$0.00	\$0.00 \$0.00	\$0.00 \$0.00	\$601,920.47 \$619,978.08	\$172,332.68 \$177,502.66
	2025	64	\$0.00	\$0.00	\$0.00	\$821,405.17	\$0.00	\$821,405.17	\$205,351.29	\$22,993.24	\$410,232.89	\$0.00	\$0.00	\$0.00	\$0.00		\$638,577.43	\$182,827.74
	2026	65	\$0.00	\$0.00	\$0.00	\$846,047.33	\$0.00	\$846,047.33	\$211,511.83	\$23,683.04	\$422,539.88	\$0.00	\$0.00	\$0.00	\$0.00		\$657,734.75	\$188,312.58
	2027 2028	66 67	\$0.00 \$0.00	\$0.00 \$0.00	\$0.00 \$0.00	\$871,428.75 \$897,571.61	\$40,000.00 \$41,200.00	\$911,428.75 \$938,771.61	\$227,857.19 \$234,692.90	\$24,393.53 \$25,125.34	\$435,216.08 \$448,272.56	\$0.00 \$0.00	\$0.00 \$0.00	\$0.00 \$0.00	\$0.00 \$0.00		\$687,466.79 \$708,090.80	\$223,961.95 \$230,680.81
	2029	68	\$0.00	\$0.00	\$0.00	\$924,498.76	\$42,436.00	\$966,934.76	\$241,733.69	\$25,879.10	\$461,720.74	\$0.00	\$0.00	\$0.00	\$0.00		\$729,333.52	\$237,601.24
	2030	69	\$0.00	\$0.00	\$0.00	\$952,233.72	\$43,709.08	\$995,942.80	\$248,985.70	\$26,655.47	\$475,572.36	\$0.00	\$0.00	\$0.00	\$0.00		\$751,213.53	\$244,729.27
	2031 2032	70 71	\$0.00 \$0.00	\$0.00 \$0.00	\$0.00 \$0.00	\$980,800.73 \$1,010,224.75	\$45,020.35 \$46,370.96	\$1,025,821.08 \$1,056,595.72	\$256,455.27 \$264,148.93	\$27,455.13 \$28,278.79	\$489,839.53 \$504,534.71	\$0.00 \$0.00	\$0.00 \$0.00	\$0.00 \$0.00	\$0.00 \$0.00		\$773,749.93 \$796,962.43	\$252,071.15 \$259,633.29
	2032	72	\$0.00	\$0.00	\$0.00	\$1,040,531.49			\$272,073.40	\$29,127.15	\$519,670.76	\$0.00	\$0.00	\$0.00			\$820,871.30	\$267,422.28
	2034	73	\$0.00	\$0.00	\$0.00	\$1,071,747.44			\$280,235.60	\$30,000.96	\$535,260.88	\$0.00	\$0.00	\$0.00	\$0.00		\$845,497.44	\$275,444.95
	2035	74	\$0.00	\$0.00	\$0.00	\$1,103,899.86		\$1,154,570.67	\$288,642.67 \$207,201,05	\$30,900.99	\$551,318.70	\$0.00	\$0.00	\$0.00	\$0.00 \$0.00		\$870,862.36	\$283,708.30
	2036 2037	75 76	\$0.00 \$0.00	\$0.00 \$0.00	\$0.00 \$0.00	\$1,137,016.86 \$1,171,127.36	\$52,190.93 \$53,756.66	\$1,189,207.79 \$1,224,884.02	\$297,301.95 \$306,221.00	\$31,828.02 \$32,782.86	\$567,858.27 \$584,894.01	\$0.00 \$0.00	\$0.00 \$0.00	\$0.00 \$0.00	\$0.00 \$0.00		\$896,988.24 \$923,897.88	\$292,219.55 \$300,986.14
	2038	77	\$0.00	\$0.00	\$0.00	\$1,206,261.19	1	\$1,261,630.54	\$315,407.64	\$33,766.35	\$602,440.83	\$0.00	\$0.00	\$0.00	\$0.00		\$951,614.82	\$310,015.72
	2039	78	\$0.00	\$0.00	\$0.00	\$1,242,449.02	1		\$324,869.86	\$34,779.34	\$620,514.06	\$0.00	\$0.00	\$0.00	\$0.00		\$980,163.26	\$319,316.19
	2040 2041	79 80	\$0.00 \$0.00	\$0.00 \$0.00	\$0.00 \$0.00	\$1,279,722.49 \$1,318,114.17		\$1,338,463.84 \$1,378,617.76	\$334,615.96 \$344,654.44	\$35,822.72 \$36,897.40	\$639,129.48 \$658,303.37	\$0.00 \$0.00	\$0.00 \$0.00	\$0.00 \$0.00	\$0.00 \$0.00		\$1,009,568.16 \$1,039,855.21	\$328,895.68 \$338,762.55
	2042	81	\$0.00	\$0.00	\$0.00	\$1,357,657.59	· · · · ·		\$354,994.07	\$38,004.32	\$678,052.47	\$0.00	\$0.00	\$0.00	\$0.00		\$1,071,050.86	\$348,925.43
	2043	82	\$0.00	\$0.00	\$0.00	\$1,398,387.32	· · · · ·		\$365,643.89	\$39,144.45	\$698,394.04	\$0.00	\$0.00	\$0.00	\$0.00		\$1,103,182.39	\$359,393.19
	2044 2045	83 84	\$0.00 \$0.00	\$0.00 \$0.00	\$0.00 \$0.00	\$1,440,338.94 \$1,483,549.11	1	\$1,506,452.84 \$1,551,646.43	\$376,613.21 \$387.911.61	\$40,318.79 \$41,528.35	\$719,345.86 \$740,926.24	\$0.00 \$0.00	\$0.00 \$0.00	\$0.00 \$0.00	\$0.00 \$0.00		\$1,136,277.86 \$1,170,366.20	\$370,174.98 \$381,280.23
	2046	85	\$0.00	\$0.00	\$0.00	\$1,528,055.58			\$399,548.96	\$42,774.20	\$763,154.02	\$0.00	\$0.00	\$0.00	\$0.00		\$1,205,477.18	\$392,718.64
	2047	86	\$0.00	\$0.00	\$0.00	\$1,573,897.25		\$1,646,141.70		\$44,057.43	\$786,048.65	\$0.00		\$0.00	\$0.00		\$1,241,641.50	\$404,500.20
	2048 2049	87 88	\$0.00 \$0.00	\$0.00 \$0.00	\$0.00 \$0.00			\$1,695,525.95			\$809,630.10 \$833.010.01	\$0.00		\$0.00 \$0.00	\$0.00 \$0.00		\$1,278,890.74 \$1,317,257,46	
	2049	89	\$0.00 \$0.00	\$0.00 \$0.00		\$1,669,747.59 \$1,719,840.02		\$1,746,391.73 \$1,798,783.48		\$48,142.74	\$833,919.01 \$858,936.58	\$0.00 \$0.00		\$0.00			\$1,317,257.46 \$1,356,775.19	\$429,134.26 \$442,008.29
	2051	90	\$0.00	\$0.00	\$0.00	\$1,771,435.22	\$81,311.76	\$1,852,746.98	\$463,186.75		\$884,704.68	\$0.00		\$0.00			\$1,397,478.44	\$455,268.54
	2052	91	\$0.00	\$0.00	\$0.00	\$1,824,578.27		\$1,908,329.39		\$51,074.63	\$911,245.82	\$0.00		\$0.00			\$1,439,402.80	\$468,926.60
	2053 2054	92 93	\$0.00 \$0.00	\$0.00 \$0.00	\$0.00 \$0.00	\$1,879,315.62 \$1,935,695.09		\$1,965,579.27 \$2,024,546.65	\$491,394.82 \$506,136.66	\$52,606.87 \$54,185.08	\$938,583.19 \$966,740.69	\$0.00 \$0.00	\$0.00 \$0.00	\$0.00 \$0.00			\$1,482,584.88 \$1,527,062.43	\$482,994.39 \$497,484.22
	2055	94	\$0.00	\$0.00	\$0.00	\$1,993,765.94	\$91,517.11	\$2,085,283.05	\$521,320.76	\$55,810.63	\$995,742.91	\$0.00	\$0.00	\$0.00	\$0.00		\$1,572,874.30	\$512,408.75
	2056	95	\$0.00	\$0.00	\$0.00	\$2,053,578.92		\$2,147,841.54	\$536,960.39		\$1,025,615.19	\$0.00	\$0.00	\$0.00			\$1,620,060.53	\$527,781.01
	2057 2058	96 97	\$0.00 \$0.00	\$0.00 \$0.00	\$0.00 \$0.00	\$2,115,186.29 \$2,178,641.88		\$2,212,276.79 \$2,278,645.09	\$553,069.20 \$569,661.27		\$1,056,383.65 \$1,088,075.16	\$0.00 \$0.00	\$0.00 \$0.00	\$0.00 \$0.00	\$0.00 \$0.00		\$1,668,662.34 \$1,718,722.21	\$543,614.44 \$559,922.88
	2058	97 98	\$0.00 \$0.00	\$0.00 \$0.00	\$0.00 \$0.00	\$2,244,001.14		\$2,347,004.45	\$586,751.11		\$1,088,075.10	\$0.00	\$0.00	\$0.00			\$1,770,283.88	\$576,720.56
	2060	99	\$0.00	\$0.00	\$0.00	\$2,311,321.17	\$106,093.41	\$2,417,414.58	\$604,353.64	\$64,699.82	\$1,154,338.94	\$0.00	\$0.00	\$0.00	\$0.00	\$0.00	\$1,823,392.40	\$594,022.18
	2061	100	\$0.00	\$0.00	\$0.00	\$2,380,660.80	\$109,276.21	\$2,489,937.02	\$622,484.25	\$66,640.81	\$1,188,969.10	\$0.00	\$0.00	\$0.00	\$0.00	\$0.00	\$1,878,094.17	\$611,842.85

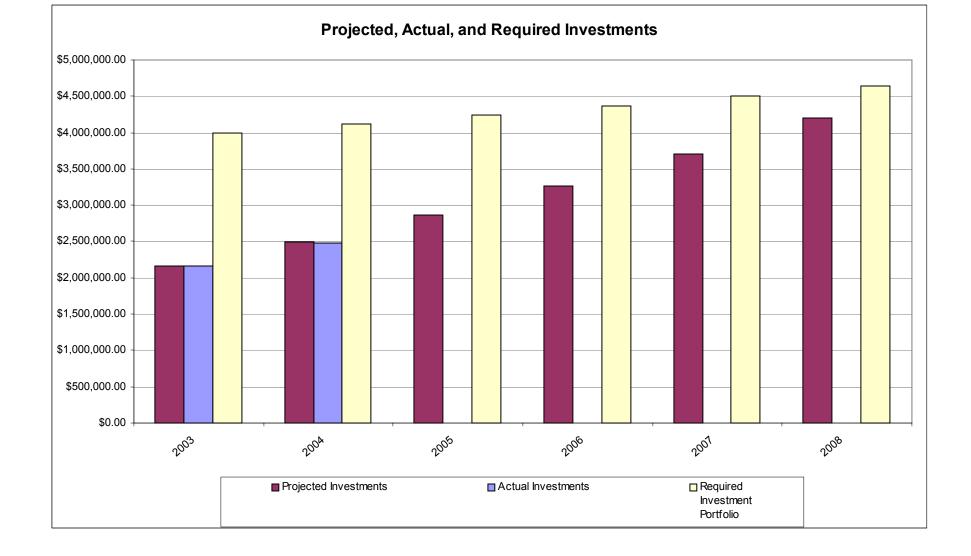


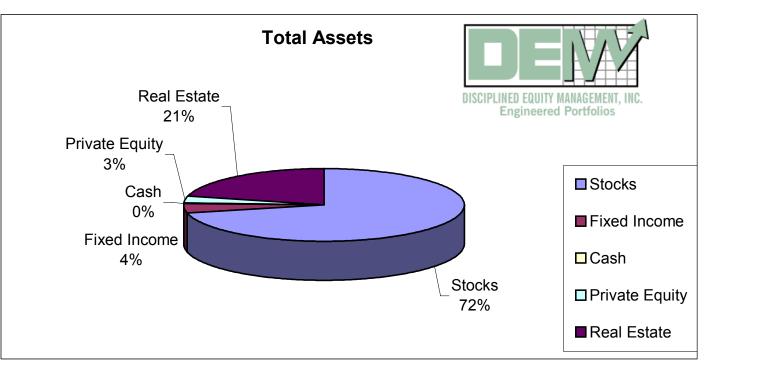
						F					
	<u>Year</u>	Age	<u>Taxable</u> <u>Account</u>	<u>401k</u>	<u>401k 2</u>	<u>Total</u> Investments	<u>Home</u> <u>Value</u>	<u>Total</u> <u>Assets</u>	<u>Mortgage</u>	<u>Total</u> <u>Liabilities</u>	<u>Projected</u> <u>Net</u> <u>Worth</u>
Working Years	2003	42	\$1,759,033.00	\$287,000.00	\$112,000.00	\$2,158,033.00	\$1,325,000.00	\$3,483,033.00	\$0.00	\$0.00	\$3,483,033.00
Tours	2003	43	\$1,987,736.30	\$348,700.00	\$156,200.00	\$2,492,636.30	\$1,378,000.00	\$3,870,636.30	\$0.00	\$0.00 \$0.00	\$3,870,636.30
	2005	44	\$2,239,309.93	\$416,570.00	\$204,820.00	\$2,860,699.93	\$1,433,120.00	\$4,293,819.93	\$0.00	\$0.00	\$4,293,819.93
	2006	45	\$2,516,040.92	\$491,227.00	\$258,302.00	\$3,265,569.92	\$1,490,444.80	\$4,756,014.72	\$0.00	\$0.00	\$4,756,014.72
	2007	46	\$2,820,445.02	\$573,349.70	\$317,132.20	\$3,710,926.92	\$1,550,062.59	\$5,260,989.51	\$0.00	\$0.00	\$5,260,989.51
	2008 2009	47 48	\$3,155,289.52 \$3,523,618.47	\$663,684.67 \$763,053.14	\$381,845.42 \$453,029.96	\$4,200,819.61 \$4,739,701.57	\$1,612,065.10 \$1,676,547.70	\$5,812,884.70 \$6,416,249.27	\$0.00 \$0.00	\$0.00 \$0.00	\$5,812,884.70 \$6,416,249.27
	2003	49	\$3,928,780.32	\$872,358.45	\$531,332.96	\$5,332,471.72	\$1,743,609.61	\$7,076,081.33	\$0.00	\$0.00 \$0.00	\$7,076,081.33
	2011	50	\$4,374,458.35	\$992,594.30	\$617,466.25	\$5,984,518.90	\$1,813,353.99	\$7,797,872.89	\$0.00	\$0.00	\$7,797,872.89
	2012	51	\$4,864,704.18	\$1,124,853.73	\$712,212.88	\$6,701,770.79	\$1,885,888.15	\$8,587,658.94	\$0.00	\$0.00	\$8,587,658.94
	2013	52	\$5,403,974.60	\$1,270,339.10	\$816,434.17	\$7,490,747.86	\$1,961,323.68	\$9,452,071.54	\$0.00	\$0.00	\$9,452,071.54
	2014	53	\$5,997,172.06	\$1,430,373.01	\$931,077.58	\$8,358,622.65	\$2,039,776.62	\$10,398,399.28	\$0.00	\$0.00	\$10,398,399.28
	2015	54	\$6,649,689.27	\$1,606,410.31	\$1,057,185.34	\$9,313,284.92	\$2,121,367.69	\$11,434,652.61	\$0.00	\$0.00	\$11,434,652.61
	2016 2017	55 56	\$7,367,458.19 \$8,157,004.01	\$1,800,051.34 \$2,013,056.47	\$1,195,903.88 \$1,348,494.26	\$10,363,413.41 \$11,518,554.75	\$2,206,222.40 \$2,294,471.29	\$12,569,635.81 \$13,813,026.04	\$0.00 \$0.00	\$0.00 \$0.00	\$12,569,635.81 \$13,813,026.04
	2017	50	\$9,025,504.41	\$2,013,050.47	\$1,546,494.20 \$1,516,343.69	\$12,789,210.22	\$2,386,250.14	\$15,175,460.37	\$0.00 \$0.00	\$0.00	\$15,175,460.37
	2019	58	\$9,980,854.85	\$2,505,098.33	\$1,700,978.06	\$14,186,931.25	\$2,481,700.15	\$16,668,631.40	\$0.00	\$0.00	\$16,668,631.40
	2020	59	\$11,031,740.34	\$2,788,608.17	\$1,904,075.87	\$15,724,424.37	\$2,580,968.16	\$18,305,392.53	\$0.00	\$0.00	\$18,305,392.53
Financial Independence	2021	60	\$9,762,692.55	\$2,872,266.41	\$1,961,198.14	\$14,596,157.10	\$2,684,206.88	\$17,280,363.99	\$0.00	\$0.00	\$17,280,363.99
macponactico	2022	61	\$10,055,573.33	\$2,958,434.40	\$2,020,034.09	\$15,034,041.82	\$2,791,575.16	\$17,825,616.97	\$0.00	\$0.00	\$17,825,616.97
	2023	62	\$10,357,240.53	\$3,047,187.44	\$2,080,635.11	\$15,485,063.07	\$2,903,238.16	\$18,388,301.23	\$0.00	\$0.00	\$18,388,301.23
	2024	63	\$10,667,957.74	\$3,138,603.06	\$2,143,054.16	\$15,949,614.96	\$3,019,367.69	\$18,968,982.65	\$0.00	\$0.00	\$18,968,982.65
	2025	64	\$10,987,996.47	\$3,232,761.15	\$2,207,345.79	\$16,428,103.41	\$3,140,142.40	\$19,568,245.81	\$0.00	\$0.00	\$19,568,245.81
	2026	65	\$11,317,636.37	\$3,329,743.98	\$2,273,566.16	\$16,920,946.51	\$3,265,748.09	\$20,186,694.61	\$0.00	\$0.00	\$20,186,694.61
	2027	66	\$11,657,165.46	\$3,429,636.30	\$2,341,773.15	\$17,428,574.91	\$3,396,378.02	\$20,824,952.93	\$0.00	\$0.00	\$20,824,952.93
	2028	67	\$12,006,880.42	\$3,532,525.39	\$2,412,026.34	\$17,951,432.16	\$3,532,233.14	\$21,483,665.29	\$0.00	\$0.00 \$0.00	\$21,483,665.29
	2029 2030	68 69	\$12,367,086.84 \$12,738,099.44	\$3,638,501.15 \$3,747,656.19	\$2,484,387.13 \$2,558,918.74	\$18,489,975.12 \$19,044,674.37	\$3,673,522.46 \$3,820,463.36	\$22,163,497.59 \$22,865,137.74	\$0.00 \$0.00	\$0.00 \$0.00	\$22,163,497.59 \$22,865,137.74
	2030	70	\$13,120,242.42	\$3,860,085.88	\$2,635,686.31	\$19,616,014.61	\$3,973,281.90	\$23,589,296.50	\$0.00	\$0.00 \$0.00	\$23,589,296.50
	2032	71	\$13,513,849.70	\$3,975,888.45	\$2,714,756.90	\$20,204,495.04	\$4,132,213.17	\$24,336,708.22	\$0.00	\$0.00	\$24,336,708.22
	2033	72	\$13,919,265.19	\$4,095,165.11	\$2,796,199.60	\$20,810,629.89	\$4,297,501.70	\$25,108,131.60	\$0.00	\$0.00	\$25,108,131.60
	2034	73	\$14,336,843.14	\$4,218,020.06	\$2,880,085.59	\$21,434,948.79	\$4,469,401.77	\$25,904,350.56	\$0.00	\$0.00	\$25,904,350.56
	2035	74	\$14,766,948.44	\$4,344,560.66	\$2,966,488.16	\$22,077,997.26	\$4,648,177.84	\$26,726,175.09	\$0.00	\$0.00	\$26,726,175.09
	2036	75	\$15,209,956.89	\$4,474,897.48	\$3,055,482.80	\$22,740,337.17	\$4,834,104.95	\$27,574,442.13	\$0.00	\$0.00	\$27,574,442.13
	2037 2038	76 77	\$15,666,255.60 \$16,136,243.27	\$4,609,144.40 \$4,747,418.74	\$3,147,147.29 \$3,241,561.71	\$23,422,547.29 \$24,125,223.71	\$5,027,469.15 \$5,228,567.92	\$28,450,016.44 \$29,353,791.62	\$0.00 \$0.00	\$0.00 \$0.00	\$28,450,016.44 \$29,353,791.62
	2030	78	\$16,620,330.56	\$4,889,841.30	\$3,338,808.56	\$24,848,980.42	\$5,437,710.63	\$30,286,691.05	\$0.00	\$0.00 \$0.00	\$30,286,691.05
	2040	79	\$17,118,940.48	\$5,036,536.54	\$3,438,972.81	\$25,594,449.83	\$5,655,219.06	\$31,249,668.89	\$0.00	\$0.00	\$31,249,668.89
	2041	80	\$17,632,508.69	\$5,187,632.63	\$3,542,142.00	\$26,362,283.33	\$5,881,427.82	\$32,243,711.15	\$0.00	\$0.00	\$32,243,711.15
	2042	81	\$18,161,483.96	\$5,343,261.61	\$3,648,406.26	\$27,153,151.83	\$6,116,684.93	\$33,269,836.76	\$0.00	\$0.00	\$33,269,836.76
	2043	82	\$18,706,328.47	\$5,503,559.46	\$3,757,858.45	\$27,967,746.38	\$6,361,352.33	\$34,329,098.71	\$0.00	\$0.00	\$34,329,098.71
	2044	83	\$19,267,518.33	\$5,668,666.24	\$3,870,594.20	\$28,806,778.77	\$6,615,806.43	\$35,422,585.20	\$0.00	\$0.00	\$35,422,585.20
	2045 2046	84 85	\$19,845,543.88 \$20,440,910.19	\$5,838,726.23 \$6,013,888.02	\$3,986,712.02 \$4,106,313.39	\$29,670,982.13 \$30,561,111.60	\$6,880,438.68 \$7,155,656.23	\$36,551,420.82 \$37,716,767.83	\$0.00 \$0.00	\$0.00 \$0.00	\$36,551,420.82 \$37,716,767.83
	2040	86	\$21,054,137.50	\$6,194,304.66	\$4,229,502.79	\$31,477,944.95	\$7,441,882.48	\$38,919,827.43	\$0.00 \$0.00	\$0.00 \$0.00	\$38,919,827.43
	2048	87	\$21,685,761.62	\$6,380,133.80	\$4,356,387.87	\$32,422,283.29	\$7,739,557.78	\$40,161,841.07	\$0.00	\$0.00	\$40,161,841.07
	2049	88	\$22,336,334.47	\$6,571,537.81	\$4,487,079.51	\$33,394,951.79	\$8,049,140.09	\$41,444,091.88	\$0.00	\$0.00	\$41,444,091.88
	2050	89	\$23,006,424.51	\$6,768,683.95	\$4,621,691.89	\$34,396,800.35	\$8,371,105.69	\$42,767,906.04	\$0.00	\$0.00	\$42,767,906.04
	2051	90	\$23,696,617.24	\$6,971,744.47	\$4,760,342.65	\$35,428,704.36	\$8,705,949.92	\$44,134,654.28	\$0.00	\$0.00	\$44,134,654.28
	2052	91	\$24,407,515.76	\$7,180,896.80	\$4,903,152.93	\$36,491,565.49	\$9,054,187.92	\$45,545,753.41	\$0.00	\$0.00	\$45,545,753.41
	2053 2054	92 93	\$25,139,741.23 \$25,893,933.47	\$7,396,323.70 \$7,618,213.42	\$5,050,247.52 \$5,201,754.94	\$37,586,312.45 \$38,713,901.83	\$9,416,355.43 \$9,793,009.65	\$47,002,667.89 \$48,506,911.48	\$0.00 \$0.00	\$0.00 \$0.00	\$47,002,667.89 \$48,506,911.48
	2054	93 94	\$25,893,933.47 \$26,670,751.47	\$7,818,213.42 \$7,846,759.82	\$5,201,754.94 \$5,357,807.59	\$39,875,318.88	\$9,793,009.65 \$10,184,730.04	\$48,506,911.48 \$50,060,048.92	\$0.00 \$0.00	\$0.00 \$0.00	\$48,506,911.48 \$50,060,048.92
	2055	95	\$27,470,874.02	\$8,082,162.61	\$5,518,541.82	\$41,071,578.45	\$10,592,119.24	\$51,663,697.69	\$0.00	\$0.00 \$0.00	\$51,663,697.69
	2057	96	\$28,295,000.24	\$8,324,627.49	\$5,684,098.07	\$42,303,725.80	\$11,015,804.01	\$53,319,529.81	\$0.00	\$0.00	\$53,319,529.81
	2058	97	\$29,143,850.25	\$8,574,366.32	\$5,854,621.01	\$43,572,837.58	\$11,456,436.17	\$55,029,273.74	\$0.00	\$0.00	\$55,029,273.74
	2059	98	\$30,018,165.75	\$8,831,597.30	\$6,030,259.64	\$44,880,022.70	\$11,914,693.62	\$56,794,716.32	\$0.00	\$0.00	\$56,794,716.32
	2060	99	\$30,918,710.73	\$9,096,545.22	\$6,211,167.43	\$46,226,423.38	\$12,391,281.36	\$58,617,704.74	\$0.00	\$0.00	\$58,617,704.74
	2061	100	\$31,846,272.05	\$9,369,441.58	\$6,397,502.46	\$47,613,216.09	\$12,886,932.61	\$60,500,148.70	\$0.00	\$0.00	\$60,500,148.70

						Actual						
											Current	Required
Year	Age	<u>Taxable</u> Account	401k	401k 2	<u>Total</u> Investments	<u>Home</u> Value	<u>Total</u> Assets	Mortgage	<u>Total</u> Liabilities	Net Worth	<u>Investment</u> Portfolio	Investment Portfolio
<u>1 eai</u>	Aye	Account	<u>401K</u>	<u>401K Z</u>	investments	value	<u>A33613</u>	<u>intortgage</u>	LIADINICS	<u>iver wortin</u>	<u>r ortiolio</u>	<u>r ortiono</u>
2003	42	\$1,759,033.00	\$287,000.00	\$112,000.00	\$2,158,033.00	\$1,325,000.00	\$3,483,033.00	\$0.00	\$0.00	\$3,483,033.00	\$2,158,033.00	
2004 2005	43 44	\$2,050,930.00 \$0.00	\$287,000.00 \$0.00	\$139,005.00 \$0.00	\$2,476,935.00 \$0.00	\$2,100,000.00 \$0.00	\$4,576,935.00 \$0.00	\$0.00 \$0.00	\$0.00 \$0.00	\$4,576,935.00 \$0.00	\$2,476,935.00 \$-	\$ 4,120,000.00\$ 4,243,600.00
2006	45	\$0.00	\$0.00	\$0.00	\$0.00	\$0.00	\$0.00	\$0.00	\$0.00			\$ 4,370,908.00
2007	46	\$0.00	\$0.00	\$0.00	\$0.00	\$0.00	\$0.00	\$0.00	\$0.00	\$0.00		\$ 4,502,035.24
2008 2009	47 48	\$0.00 \$0.00	\$0.00 \$0.00	\$0.00 \$0.00	\$0.00 \$0.00	\$0.00 \$0.00	\$0.00 \$0.00	\$0.00 \$0.00	\$0.00 \$0.00	\$0.00 \$0.00		\$ 4,637,096.30 \$ 4,776,209.19
2010	49	\$0.00	\$0.00	\$0.00	\$0.00	\$0.00	\$0.00	\$0.00	\$0.00			\$ 4,919,495.46
2011	50	\$0.00	\$0.00	\$0.00	\$0.00	\$0.00	\$0.00	\$0.00	\$0.00	\$0.00		\$ 5,067,080.33
2012 2013	51 52	\$0.00 \$0.00	\$0.00 \$0.00	\$0.00 \$0.00	\$0.00 \$0.00	\$0.00 \$0.00	\$0.00 \$0.00	\$0.00 \$0.00	\$0.00 \$0.00	\$0.00 \$0.00		\$ 5,219,092.74\$ 5,375,665.52
2014	53	\$0.00	\$0.00	\$0.00	\$0.00	\$0.00	\$0.00	\$0.00	\$0.00			\$ 5,536,935.48
2015	54	\$0.00	\$0.00	\$0.00	\$0.00	\$0.00	\$0.00	\$0.00	\$0.00	\$0.00		\$ 5,703,043.55
2016 2017	55 56	\$0.00 \$0.00	\$0.00 \$0.00	\$0.00 \$0.00	\$0.00 \$0.00	\$0.00 \$0.00	\$0.00 \$0.00	\$0.00 \$0.00	\$0.00 \$0.00	\$0.00 \$0.00	\$- \$-	\$ 5,874,134.85 \$ 6,050,358.90
2017	57	\$0.00	\$0.00	\$0.00	\$0.00	\$0.00	\$0.00	\$0.00	\$0.00 \$0.00	\$0.00		\$ 6,231,869.67
2019	58	\$0.00	\$0.00	\$0.00	\$0.00	\$0.00	\$0.00	\$0.00	\$0.00	\$0.00	\$-	\$ 6,418,825.76
2020	59	\$0.00	\$0.00	\$0.00	\$0.00	\$0.00	\$0.00	\$0.00	\$0.00	\$0.00	\$-	\$ 6,611,390.53
2021	60	\$0.00	\$0.00	\$0.00	\$0.00	\$0.00	\$0.00	\$0.00	\$0.00	\$0.00	\$-	\$ 7,289,732.24
2022	61	\$0.00	\$0.00	\$0.00	\$0.00	\$0.00	\$0.00	\$0.00	\$0.00	\$0.00		\$ 7,508,424.21
2023	62	\$0.00	\$0.00 \$0.00	\$0.00	\$0.00	\$0.00	\$0.00	\$0.00	\$0.00	\$0.00		\$ 7,733,676.94 \$ 7,005,007,05
2024 2025	63 64	\$0.00 \$0.00	\$0.00 \$0.00	\$0.00 \$0.00	\$0.00 \$0.00	\$0.00 \$0.00	\$0.00 \$0.00	\$0.00 \$0.00	\$0.00 \$0.00	\$0.00 \$0.00		\$ 7,965,687.25\$ 8,204,657.86
2026	65	\$0.00	\$0.00	\$0.00	\$0.00	\$0.00	\$0.00	\$0.00	\$0.00	\$0.00		\$ 8,450,797.60
2027	66	\$0.00	\$0.00	\$0.00	\$0.00	\$0.00	\$0.00	\$0.00	\$0.00	\$0.00		\$ 8,704,321.53
2028 2029	67 68	\$0.00 \$0.00	\$0.00 \$0.00	\$0.00 \$0.00	\$0.00 \$0.00	\$0.00 \$0.00	\$0.00 \$0.00	\$0.00 \$0.00	\$0.00 \$0.00	\$0.00 \$0.00		\$ 8,965,451.17\$ 9,234,414.71
2029	69	\$0.00	\$0.00 \$0.00	\$0.00 \$0.00	\$0.00	\$0.00	\$0.00	\$0.00 \$0.00	\$0.00 \$0.00	\$0.00		\$ 9,511,447.15
2031	70	\$0.00	\$0.00	\$0.00	\$0.00	\$0.00	\$0.00	\$0.00	\$0.00	\$0.00	\$-	\$ 9,796,790.57
2032	71	\$0.00	\$0.00 \$0.00	\$0.00	\$0.00	\$0.00	\$0.00	\$0.00	\$0.00			\$ 10,090,694.28 \$ 10,090,694.28
2033 2034	72 73	\$0.00 \$0.00	\$0.00 \$0.00	\$0.00 \$0.00	\$0.00 \$0.00	\$0.00 \$0.00	\$0.00 \$0.00	\$0.00 \$0.00	\$0.00 \$0.00	\$0.00 \$0.00		\$ 10,393,415.11\$ 10,705,217.56
2035	74	\$0.00	\$0.00	\$0.00	\$0.00	\$0.00	\$0.00	\$0.00	\$0.00	\$0.00		\$ 11,026,374.09
2036	75	\$0.00	\$0.00	\$0.00	\$0.00	\$0.00	\$0.00	\$0.00	\$0.00	\$0.00		\$ 11,357,165.31
2037 2038	76 77	\$0.00 \$0.00	\$0.00 \$0.00	\$0.00 \$0.00	\$0.00 \$0.00	\$0.00 \$0.00	\$0.00 \$0.00	\$0.00 \$0.00	\$0.00 \$0.00	\$0.00 \$0.00		\$ 11,697,880.27\$ 12,048,816.68
2039	78	\$0.00	\$0.00	\$0.00	\$0.00	\$0.00	\$0.00	\$0.00	\$0.00	\$0.00		\$ 12,410,281.18
2040	79	\$0.00	\$0.00	\$0.00	\$0.00	\$0.00	\$0.00		\$0.00	\$0.00	Ŷ	\$ 12,782,589.62
2041 2042	80 81	\$0.00 \$0.00	\$0.00 \$0.00	\$0.00 \$0.00	\$0.00 \$0.00	\$0.00 \$0.00	\$0.00 \$0.00	\$0.00 \$0.00	\$0.00 \$0.00	\$0.00 \$0.00		\$ 13,166,067.31\$ 13,561,049.32
2042	82	\$0.00	\$0.00	\$0.00	\$0.00	\$0.00	\$0.00	\$0.00	\$0.00	\$0.00		\$ 13,967,880.80
2044	83	\$0.00	\$0.00	\$0.00	\$0.00	\$0.00	\$0.00	\$0.00	\$0.00	\$0.00	\$-	\$ 14,386,917.23
2045	84	\$0.00	\$0.00 \$0.00	\$0.00 \$0.00	\$0.00 \$0.00	\$0.00	\$0.00	\$0.00 \$0.00	\$0.00 \$0.00	\$0.00		\$ 14,818,524.75\$ 15,263,080.49
2046 2047	85 86	\$0.00 \$0.00	\$0.00 \$0.00	\$0.00 \$0.00	\$0.00 \$0.00	\$0.00 \$0.00	\$0.00 \$0.00	\$0.00 \$0.00	\$0.00 \$0.00	\$0.00 \$0.00		\$ 15,263,080.49\$ 15,720,972.90
2048	87	\$0.00	\$0.00	\$0.00	\$0.00	\$0.00	\$0.00	\$0.00	\$0.00	\$0.00		\$ 16,192,602.09
2049	88	\$0.00	\$0.00	\$0.00	\$0.00	\$0.00	\$0.00	\$0.00	\$0.00	\$0.00		\$ 16,678,380.15
2050 2051	89 90	\$0.00 \$0.00	\$0.00 \$0.00	\$0.00 \$0.00	\$0.00 \$0.00	\$0.00 \$0.00	\$0.00 \$0.00	\$0.00 \$0.00	\$0.00 \$0.00	\$0.00 \$0.00		\$ 17,178,731.56\$ 17,694,093.50
2052	91	\$0.00	\$0.00	\$0.00	\$0.00	\$0.00	\$0.00	\$0.00	\$0.00	\$0.00		\$ 18,224,916.31
2053	92	\$0.00	\$0.00	\$0.00	\$0.00	\$0.00	\$0.00	\$0.00	\$0.00	\$0.00	\$-	\$ 18,771,663.80
2054 2055	93 94	\$0.00 \$0.00	\$0.00 \$0.00	\$0.00 \$0.00	\$0.00 \$0.00	\$0.00 \$0.00	\$0.00 \$0.00	\$0.00 \$0.00	\$0.00 \$0.00	\$0.00 \$0.00		\$ 19,334,813.71\$ 19,914,858.12
2055	94 95	\$0.00 \$0.00	\$0.00 \$0.00	\$0.00 \$0.00	\$0.00 \$0.00	\$0.00 \$0.00	\$0.00 \$0.00	\$0.00 \$0.00	\$0.00 \$0.00	\$0.00 \$0.00		\$ 19,914,858.12\$ 20,512,303.87
2057	96	\$0.00	\$0.00	\$0.00	\$0.00	\$0.00	\$0.00	\$0.00	\$0.00	\$0.00	\$-	\$ 21,127,672.98
2058	97	\$0.00 \$0.00	\$0.00 \$0.00	\$0.00 \$0.00	\$0.00 \$0.00	\$0.00	\$0.00 \$0.00	\$0.00 \$0.00	\$0.00 \$0.00	\$0.00 \$0.00		\$ 21,761,503.17 \$ 22,414,248,27
2059 2060	98 99	\$0.00 \$0.00	\$0.00 \$0.00	\$0.00 \$0.00	\$0.00 \$0.00	\$0.00 \$0.00	\$0.00 \$0.00	\$0.00 \$0.00	\$0.00 \$0.00	\$0.00 \$0.00		\$ 22,414,348.27\$ 23,086,778.72
2061	100	\$0.00	\$0.00	\$0.00	\$0.00	\$0.00	\$0.00	\$0.00	\$0.00	\$0.00		\$ 23,779,382.08









Overall Asset Allocation										
Stocks	\$	14,596,157.10								
Fixed Income	\$	850,000.00								
Cash	\$	50,000.00								
Private Equity	\$	600,000.00								
Real Estate	\$	4,334,206.88								
Total Value	\$	20,430,363.99								

		Projected Assets for John	and	Jane Jones in 2	021				
				Joint		401k	401k 2	Direct	Total Assets
Asset Class	Туре	Holding						nvestments	
Stocks		Stocks	\$	9,762,692.55	\$	2,872,266.41	\$ 1,961,198.14		\$ 14,596,157.10
Fixed Income		Bonds	\$	850,000.00					\$ 850,000.00
Cash		Cash	\$	50,000.00					\$ 50,000.00
Private Equity		Firehouse Subs						\$ 350,000.00	\$ 350,000.00
		Intra-Focus						\$ 250,000.00	\$ 250,000.00
Real Estate	Commercial	200 First Street						\$ 500,000.00	\$ 500,000.00
	Residential	Georgetown, TX						\$ 2,684,206.88	\$ 2,684,206.88
	Residential	Middleton, WI land						\$ 550,000.00	\$ 550,000.00
	Residential	Neptune Beach, FL Condo						\$ 600,000.00	\$ 600,000.00
Total Value:			\$	10,662,692.55	\$	2,872,266.41	\$ 1,961,198.14	\$ 4,934,206.88	\$ 20,430,363.99